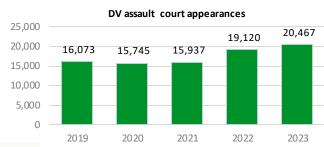
# Statistics and Research Domestic Violence assault: Court processes and outcomes in the NSW Criminal Justice System, 2019-2023

### **FINALISED COURT APPEARANCES**



In 2023 there were **20,467** finalised court appearances involving a Domestic Violence (DV) assault charge—a **7%** increase from the previous year.

The increases in 2022 and 2023 from the previous years was partly due to the Local Court 'catching-up' on matters that had been suspended due to the pandemic.



## **C**OURT OUTCOMES

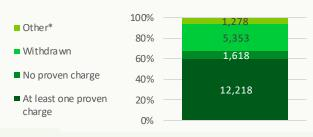
Of the 20,467 court finalisations with a DV assault charge in 2023, the outcome for the DV assault was:



- 12,218 (60%) had a charge proven
- 5,353 (26%) had all charges withdrawn
- 1,618 (8%) had no proven charges
- 1,278 (6%) had an 'other' outcome\*

\*Dismissed by lower courts due to mental illness and otherwise disposed of.

## Outcome of DV assault charge, 2023

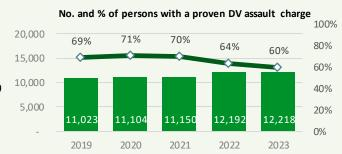


#### PROVEN COURT APPEARANCES

The **number** of people with a DV assault charge who had a proven DV assault charge increased by **11%** over the five years to 2023 (from 11,023 to 12,218).



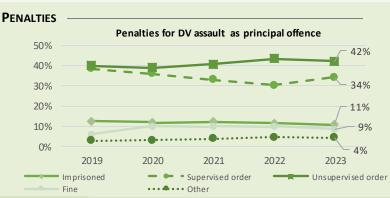
The proportion who had **no proven charges** decreased by **9 percentage points** from 69% in 2019 to 60% in 2023. This decline was partly due to an increase in matters withdrawn by the prosecution in 2023 compared with 2019.



In 2023, there were **8,781** offenders convicted of DV assault as the principal proven offence:



- **42% (3,693)** received an unsupervised community order
- 34% (3,000) received a supervised community order
- 11% (951) were sentenced to prison (average prison sentence = 7.4 months)

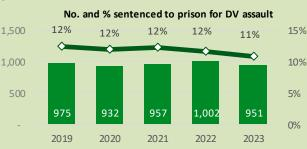


#### PRISON SENTENCES



The number of people sentenced to prison for DV assault decreased by **2.5%** over the five years to 2023.

The percentage imprisoned has fallen slightly over the past five years from 12% in 2019 to 11% in 2023.



Email: bcsr@dci.nsw.gov.au Web:

Web: https://www.bocsar.nsw.gov.au