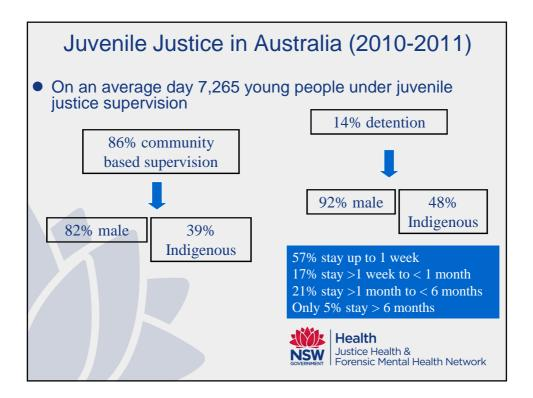
# Re-incarceration among young people in custody in NSW

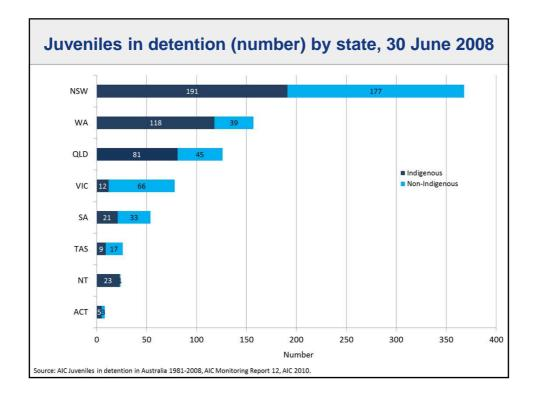
Elizabeth Moore, Justice and Forensic Mental Health Network

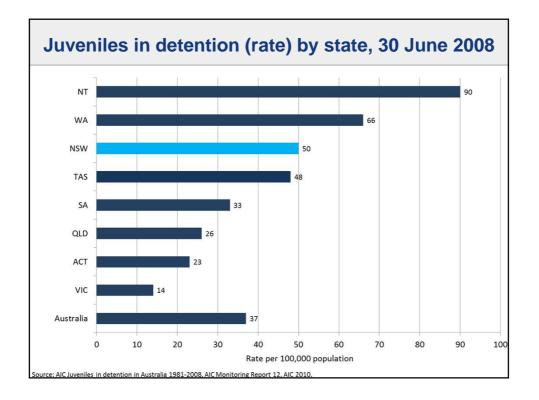
Devon Indig, Justice and Forensic Mental Health Network Leigh Haysom, Justice and Forensic Mental Health Network Gilbert Whitton, South Western Sydney Local Health District Monique Mathis, Juvenile Justice (Department of Attorney General and Justice)



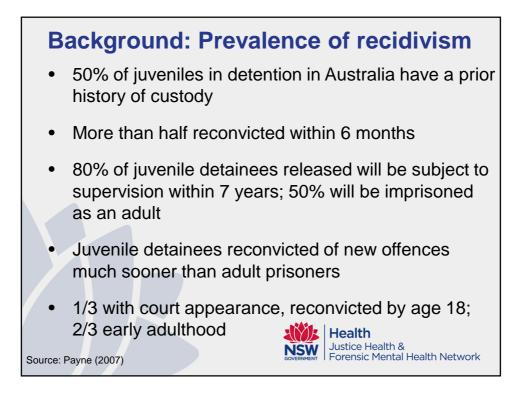
Acknowledgements				
<ul> <li>Co-Investigators (YPICHS)</li> </ul>				
<ul> <li>Claudia Vecchiato, Leigh Haysom, Julie Carter, Una Champion, Claire Gaskin, Eric Heller, Natalie Mamone, Rodney Beilby, Shalin Kumar, Peter Muir, Gilbert Whitton</li> </ul>				
Survey Team				
<ul> <li>Justice Health: Shalin Kumar, Renee Hoomans, Corinna De Wit, Maxwell Mutakiwa, Jennifer Ireland, Suzanne Riach, Julie Plimmer, Wendy Lance, Jonine Gilmour, Maree Keller, Thanduxolo Gogwana, Kathryn Peters, Jude Page, Lisa Pearce</li> </ul>				
<ul> <li><u>Juvenile Justice</u>: Claudia Vecchiato, Pauline Holme, Katrina Paton; Ngari Kennedy-Schultz, Necia Sheehy, Aimee Gayed, Sugi Heng, Leatrice Todd, Leah Vircoe, Kylie Hamblin, Emma Thomas, Ian Nisbet, Alicia Capararo, Carla Johnson, Olga Coulogeorgiou, Helen Plumb</li> </ul>				
Operational Support				
– Juvenile Justice Centre Managers, Justice Health Nurse Unit Managers				
<ul> <li>Funding Bodies         <ul> <li>Juvenile Justice, NSW Health (Centre for Aboriginal Health)</li> </ul> </li> </ul>				
<ul> <li>Participants and Families</li> </ul>	Health Justice Health & Forensic Mental Health Network			

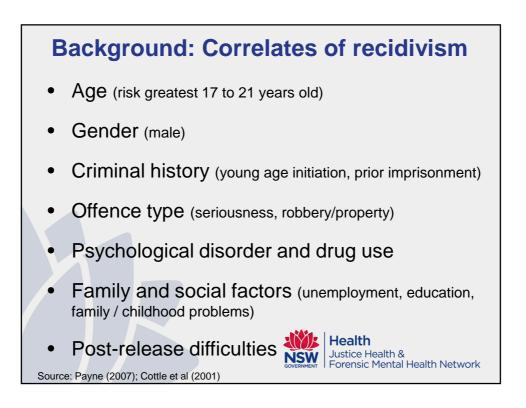


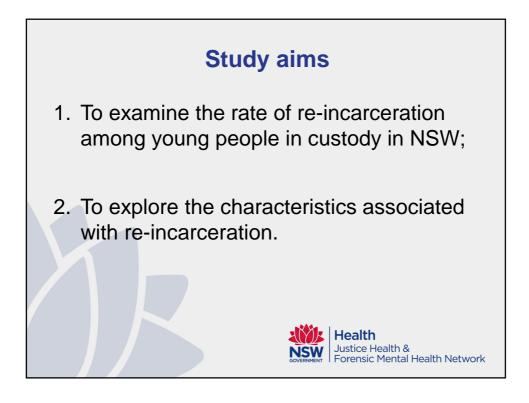


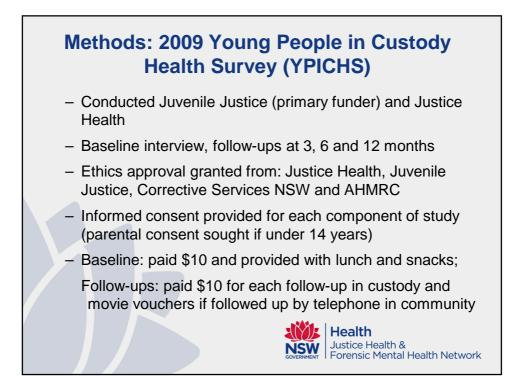


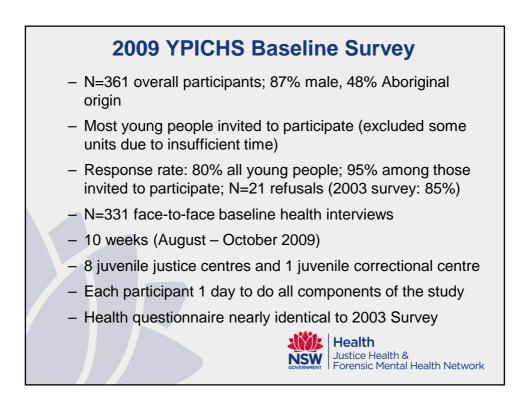


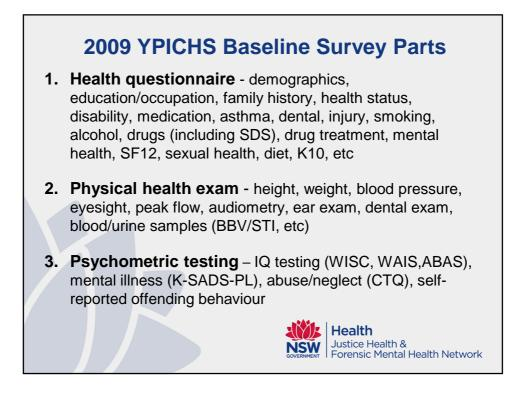


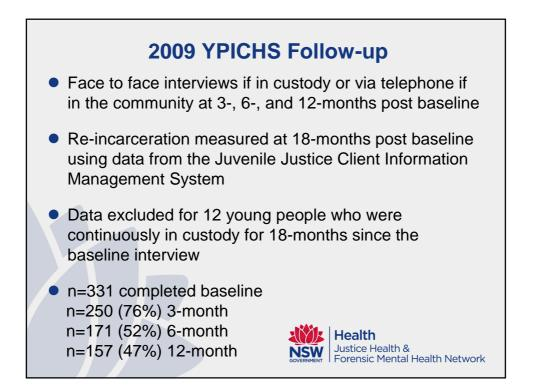




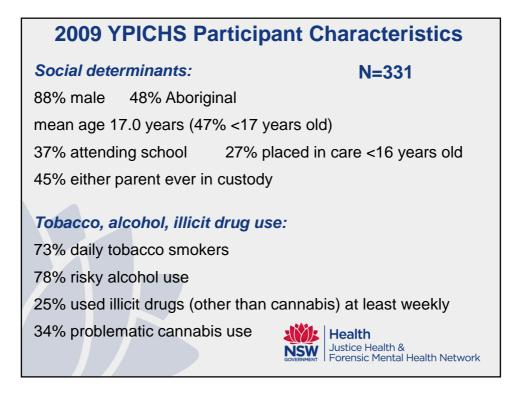


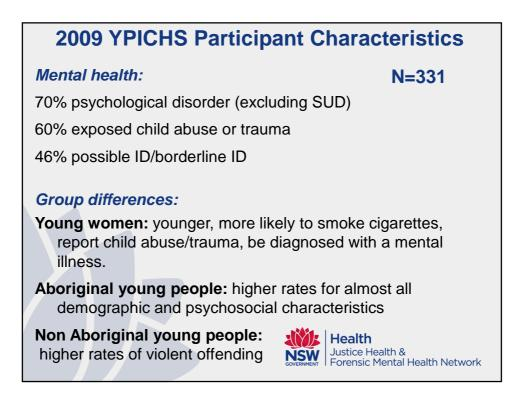






Characteristic	Participants N = 361 (80%)	Non-Participants N = 91 (20%)
Gender		
Male	319 (88%)	76 (84%)
Female	42 (12%)	15 (17%)
Ethnicity		
Aboriginal	174 (48%)	31 (34%)
Non-Aboriginal	187 (52%)	60 (66%)
Mean age		
years <u>+</u> SD	17.0 (1.5)	16.9 (1.5)
Custodial Centre		
Rural	94 (26%)	10 (11%)
Urban	267 (74%)	81 (89%)





Offending & re-incarceration by Aboriginality					
	Aboriginal (N=160)	Non-Aboriginal (N=171)	Total (N=331)		
3+ prior admissions to custody	67.5	44.4	55.6		
Mean age (SD) first incarcerated	13.6 (1.9)	14.9 (1.9)	14.3 (2.0)		
Violent offence baseline episode	68.8	90.6	80.1		
Robbery or theft baseline episode	40.5	27.5	33.8		
12 months or longer in custody (cumulative time)	26.3	32.7	29.6		
Any re-incarceration (juvenile or adult) over 18-month FU <sup>^</sup>	57.7	41.7	49.5		
Self-reports any offending charges at any FU^	78.7	60.8	70.2		
p<0.05					

Self-reported charges in follow-up
<ul> <li>Property crime (33%-49%)</li> <li>Assault (26-30%)</li> <li>Breach bail or parole (2%-11%)</li> <li>Driving offences (3%-9%)</li> <li>Affray (4%-9%)</li> </ul>
<ul> <li>Reasons for re-offending in any follow-up</li> <li>Was intoxicated (D&amp;A) (39%)</li> <li>Other (bored, provoked, angry, multiple responses) (25%)</li> <li>Impulsive/habit (20%)</li> <li>Didn't do it (10%)</li> </ul>
Needed money for D&A (6%)
• Needed money to survive (1%) Health Justice Health & Forensic Mental Health Network

Correlates of re-incarceration (unadjusted)					
	Aboriginal	Non-Aboriginal	Total		
Baseline survey					
Not working, school or TAFE prior to custody	NS	2.26 (1.13-4.55)	1.64 (1.02-2.66)		
3 or more previous admissions to custody	NS	NS	1.57 (1.01-2.46)		
Ever diagnosis of major depressive episode	NS	NS	X <sup>2</sup> (2)=8.41		
Ever PTSD diagnosis	X <sup>2</sup> (2)=6.14	NS	NS		
Follow-up survey					
No support or contact with family / friends	2.45 (1.05-5.77)	NS	2.21(1.25-3.91)		
Self-rated fair or poor health	6.60 (1.45-30.05)	NS	3.55 (1.55-8.14)		
Alcohol use (6+ drinks, 3+ times p/week)	3.12 (1.00-9.87)	NS	2.77 (1.26-6.09)		
Used any illicit drug	4.84 (2.29-10.24)	4.50 (2.10-9.64)	4.92 (2.90-8.35)		

## **Correlates of re-incarceration (adjusted)**

#### Whole sample:

Excessive alcohol use in follow-up (p<0.05, OR 3.96, 95% CI 1.39-11.31)

#### Aboriginal young people:

Excessive alcohol use in follow-up (p<0.05, OR 4.57, 95% CI 1.14-18.29)

### Non-Aboriginal young people:

Used illicit drugs in follow-up (p<0.001, OR 5.10, 95% CI 2.09-12.46)

All associations remained after controlling for time at risk (i.e., cumulative time incarcerated at 18-month follow-up)

