## **NSW CUSTODY STATISTICS**


# September 2020



YOUTH DETENTION POPULATION

n September 2019

in September 2020



#### **CUSTODY STATUS**

Between September 2019 and September 2020



Remand population decreased 16.1% or 22 young people to 115





Sentenced population decreased 23.5% or 23 5% young people to 75

#### **GENDER**

Between September 2019 and September 2020



Young female detainees decreased 5.9% or 1 young person



Young male detainees decreased 20.6% or 45 20,6% young people to 173

## **ABORIGINAL OVER-REPRESENTATION**

In Sep 2019 44.7% of young people in custody were Aboriginal

In Sep 2020

41.1%

of young people in custody were Aboriginal

Between September 2019 and September 2020

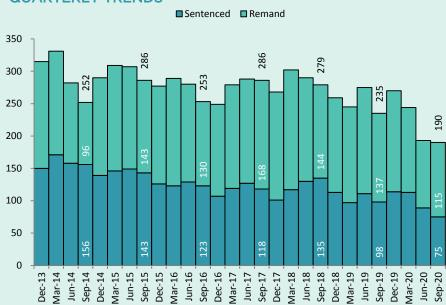


Young Aboriginal female detainees decreased 12.5% or 1 5% young person to 7

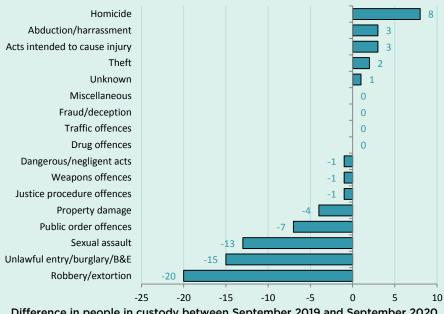


Young Aboriginal male detainees decreased 27.8% or 27 young 27.8% people to 70

## **QUARTERLY TRENDS**



#### CHANGE IN YOUTH CUSTODY BY OFFENCE



Difference in people in custody between September 2019 and September 2020

## **NSW CUSTODY STATISTICS**

## September 2020

# PRISON POPULATION

in September 2019

in September 2020



## **LEGAL STATUS**

Between September 2019 and September 2020



Remand population decreased 9.8% or 448 people to 4,135



Sentenced population decreased 4.2% or 373 people to 8,566

#### **GENDER**

Between September 2019 and September 2020



Female custody population decreased 13.6% or 132 people to



Male custody population decreased 5.5% or 689 people to 5.5% 11,862

## **ABORIGINAL OVER-REPRESENTATION\***

In Sep 2019

of prisoners were **Aboriginal** 

In Sep 2020

of prisoners were **Aboriginal** 

Between September 2019 and September 2020



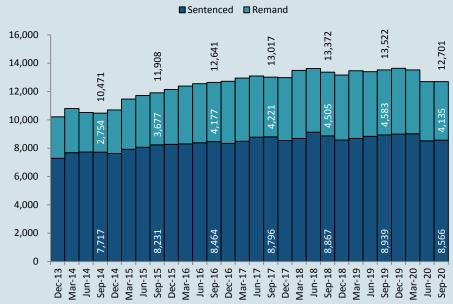
Aboriginal female custody population decreased 11.0% or 34 people to 275



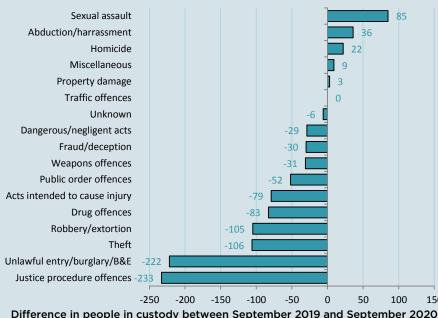
Aboriginal male custody population decreased 7.4% or 234 people to 2,925

\*Due to delays in identification of Aboriginal status the number of Aboriginal persons in adult custody is potentially undercounted by up to 2% in more recent months.

## **QUARTERLY TRENDS**



### CHANGE IN PRISON NUMBERS BY OFFENCE



Difference in people in custody between September 2019 and September 2020